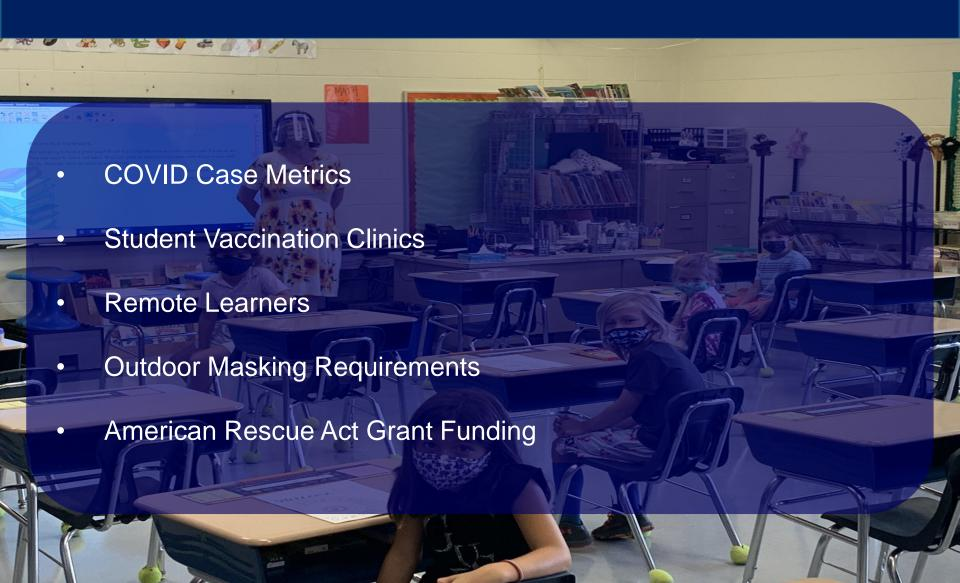


Darien Public Schools Status Update May 25, 2021



Updates

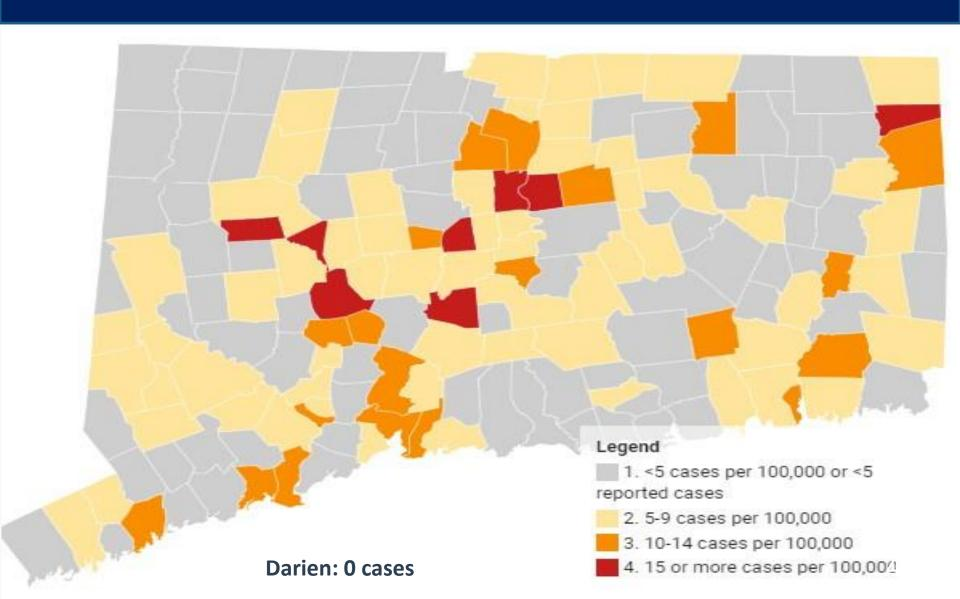


COVID-19 Cases

LOCATION	CURRENT CASES	CURRENT QUARANTINE	CUMULATIVE CASES	CUMULATIVE QUARANTINE
DHS/FITCH	0	1	152	882
MMS	0	0	73	538
HINDLEY	0	0	39	298
HOLMES	0	0	32	309
OX RIDGE	0	0	17	163
ROYLE	0	0	28	264
TOKENEKE	0	0	28	281
CENTRAL SERVICES	0	0	1	10
Total	0	1	370	2745

^{*}current as of May 20, 2021 at 9:30am

Average Daily Rate of COVID-19 Cases Among Persons Living in Community Settings per 100,000 Population By Town (Data Updated: May 20, 2021)

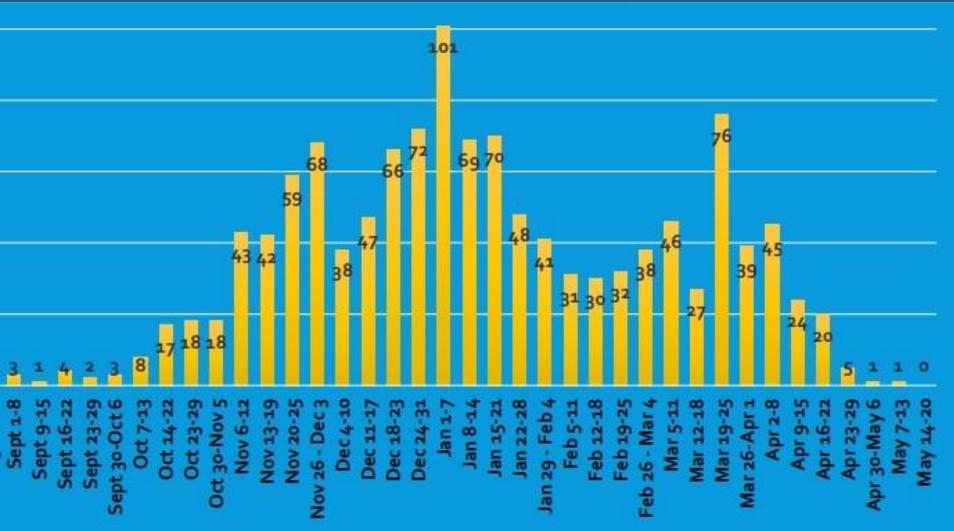


County Metrics Week ending May 15

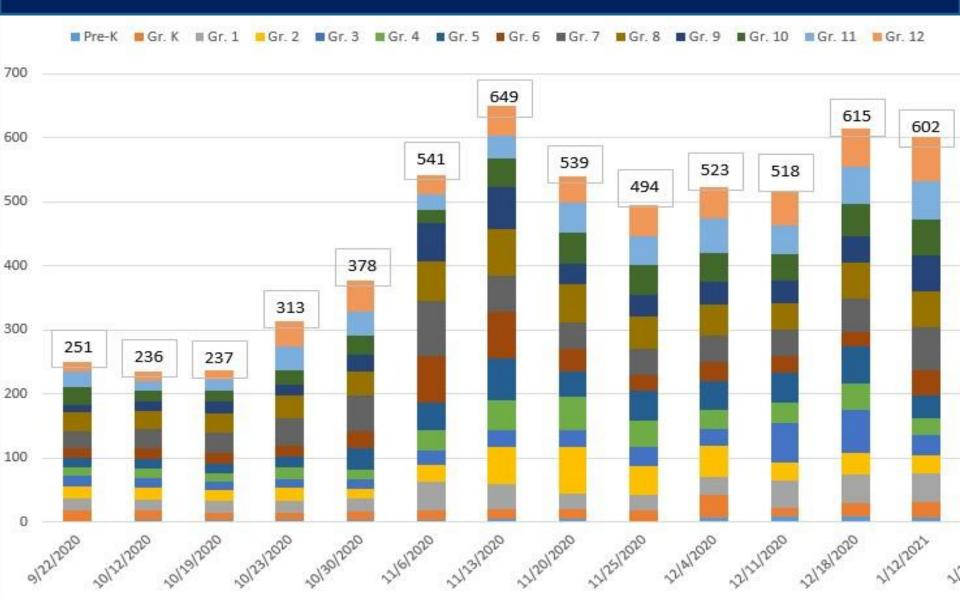
	Leading Indicator	Secondary Indicators			
County	New COVID-19 Cases (14-day avg. per 100K pop)	Percent Test Positivity	New COVID-19 Hospital Admissions (14-day avg. per 100K pop)	Percent COVID-like illness hospital ED visits	
Connecticut	8.4	1.9%	1.7	2.0%	
Fairfield	7.3	2.0%	1.8	2.6%	

Town of Darien: COVID-19 Cases Since School Started 2020-21*

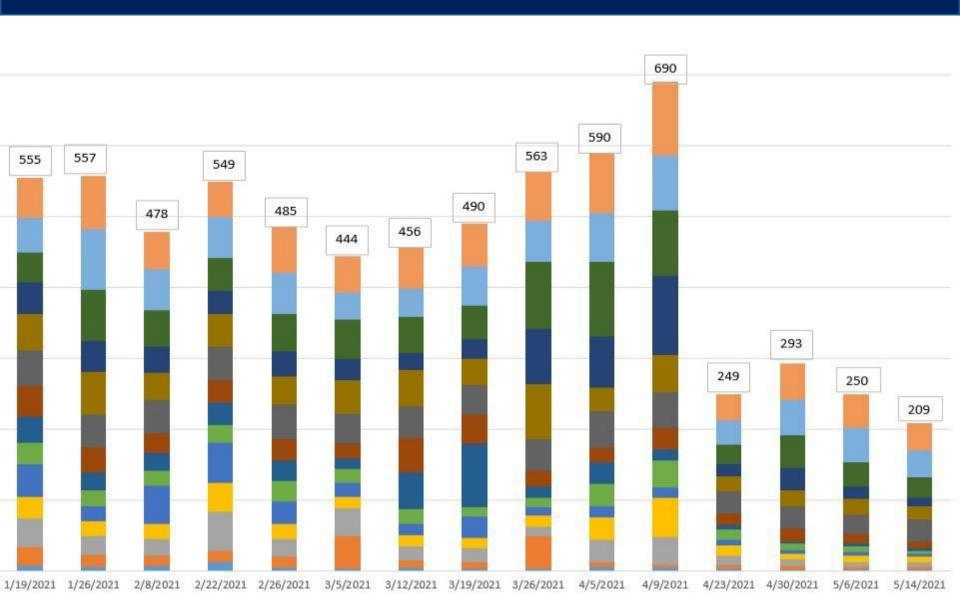
(Data contained may differ slightly from that reported by the State due to use of different date ranges.)



Number of Remote Learners SEPT 22, 2020 – JAN 12, 2021



Number of Remote Learners JAN 19, 2021 – APRIL 30, 2021



Potential Expanditures for ARAG

Χ

Χ

Χ

Building Safe & **Healthy Schools**

Χ

Χ

Χ

Χ

Potential Expenditures for ANAG							
	Acceleration, Academic Renewal & Student Enrichment	Family & Community Connections	Social, Emotional & Mental Health	Strategic Use of Technology & Staff Development			
Literacy interventionists	X						

Χ

Χ

Χ

Special Education Teacher

Recovery services

School Psychologist

Technology access

Furniture storage

Ventilation Maintenance

Contact tracing & COVID

Compliance Officer

Campus monitor

ESY

RULER

Questions & Comments

